



Features

- Total Accuracy: ≤± 0.15% FS
- Compensated temperature: -40 to 185°F
- Full scale ranges from 1 to 15,000 psi
- Gauge, absolute or sealed gauge
- Turn down ratio 4:1
- Adjustable response time

Product overview and applications

The PTM series 40 is a high precision pressure transmitter, fully programmable over a dynamic range of 4:1 based on the full scale selected. The digital compensation provides high accuracy and general performance including linearity, hysteresis, repeatability and thermal effects while still providing a conventional 4-20mA 2-wire output for industrial and process applications.

Examples of applications include:

- Test and measurement
- Industrial process monitoring and control
- Test benches and calibration
- Automotive test
- Engine test

Specification

Measurement

Pressure ranges

Any range from 1 to 15,000 psi FS available, in any engineering units such as psi, Pa, in H_2O , bar.

Absolute from 0 - 2 to 0 - 360 psia FS Gauge from 0 - 1 to 0 - 360 psig FS Sealed from 0 - 150 to 0 - 15,000 psisg FS Compound ranges from -15 to 360 psig FS* Neg. ranges from 0 to -1 to 0 to -15 psig FS* *Consult factory

Proof pressure

FS up to 15 psi: 45 psi FS > 15 psi up to 4000 psi: 3 x FS FS > 4000 psi up to 9000 psi: 12,000 psi FS > 9000: 22,000 psi Consult factory for higher proof pressure

Burst pressure

FS up to 350 psi: > 3000 psi
FS up to 9000 psi: > 12,000 psi
FS > 9000 psi: > 22,000 psi
Consult factory for higher burst pressure

Operating temperature range

-25 to 185°F (ambient)

-40 to 212°F (process media, Fig. 1) -40 to 300°F (process media with cooling ext., Fig. 2)

Compensated temperature range

32 to 160°F (standard) -15 to 185°F (option) -40 to 185°F (option)

Performance

Without active compensation:

(supplied as standard) Temperature effects

±1.5% total for 32 to 160°F, > 30 psi FS ±2% total for 32 to 160°F, 7 to 30 psi FS ±2% total for -10 to 185°F, > 30 psi FS ±2.5% total for -10 to 185°F, 7 to 30 psi FS

With active compensation option:

Total Error Band includes linearity, hysteresis, repeatability, thermal effects and Zero and Span set.

Total Error Band $\leq \pm 0.15\%$ FS (15 to 125°F)* $\leq \pm 0.7\%$ FS (-15 to 185°F)*

*≥ 7 psi FS

Specification continued

Accuracy

Combined linearity, hysteresis, repeatability, Zero and Span set ≤±0.1% FS (≥ 7 psi FS) ≤±0.25% FS (< 7 psi FS)

Long term stability

0.1% FS/yr for pressure ranges > 30 psi Prorated for ranges below 30 psi Under standard conditions

Supply voltage

9 - 33 VDC

Influence of supply voltage < 0.1% FS

Max. Load resistance

RL = (Vsupply - 6.6V)/0.02A

Analog output signal

4 - 20 mA (2-wire)

4 - 20 mA with surge (lighting) protection (option)

Resolution: ≤± 0.025% FS

Interface-Box and Software

Interface-Box (VART199) and Software (VART244) required for zero, span, response time adjustments and to re-range. One box is needed for unlimited number of transmitters.

Output at 4 mA and 20 mA:

adjustable between -5% FS and 105% FS **Span:**

adjustable between 25% FS and 110% FS minimum 1 psi

Adjustable response time:

30 ms, 100 ms, 1s, 10s (default 30 ms)

Insulation resistance

> 50 megohms @ 500 VDC (@ 68°F)

Construction

Pressure media compatability

Stainless steel 316L, Viton seals Other seal materials available Fully welded 316L version on request

Pressure connection

1/4" NPT male

Other connections available

Electrical connection

DIN 43650 (Fig. 3)

6-pin bayonet per MIL-C-26482 (10-6) (Fig. 4) Polyurethane cable (Fig. 5)

Demountable versions and other types available

Specification continued

Weight

5 oz approximate (not including cable)

Vibration

10 g, 10 to 2000 Hz

Mechanical shock

100 g / 6 ms

Ordering information

Please specify the following:

- 1) Model number PTM 40
- 2) Electrical connection
 - 01 DIN 43650

06 - 6 pin bayonet (mating connector extra)

15 - Polyurethane cable

- 3) Pressure range, including eng. units, type
- 4) Accuracy
- 5) Cable length
- 6) Interface-Box (VART199) complete with cable and software (VART244) (if required)
- 7) Any special feature:i.e. active compensation

Example ordering format:

PTM 40 - 15 - 100 psig - 0.1% - 10 feet cable

Options

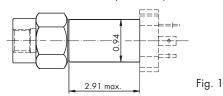
STS offers a wide range of options for these and other similar transmitters. Please consult the factory for any special requirements.

Examples include:

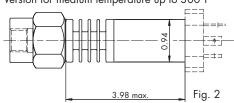
- Alternate electrical configurations RS 485
- Lightning protection
- Cooling extension
- Explosion proof certification
- Pressure snubber
- Special oil filling for food application etc.
- Alternate construction i.e titanium, hastelloy
- Alternate seals i.e. EPDM, Kalrez
- Wide range of pressure connectors
- Wide range of electrical connectors
- Datalogging

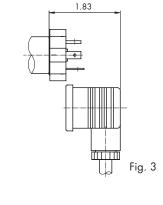
Dimensions (inches)

Version for medium temperature up to 212°F



Version for medium temperature up to 300°F





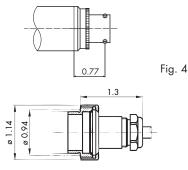


Fig. 5

STS is registered ISO 9001-2000

10.00.0211C - 802



Specifications may change without notice.

Process Measurement & Controls, Inc. **STS Sensors**

11 Old Sugar Hollow Road Danbury, CT 06810 U.S.A Tel: 203-792-8686 Fax: 203-743-2051 e-mail: salesUS@sts-sensors.com

Internet: www.sts-sensors.com

Represented by: